## WARNER ELEMENTARY SCHOOL

2023-2024 SCHOOL PERFORMANCE PLAN



## **Student Success Goal**

By the end of the current academic year, we will increase the English Language Arts (ELA) assessment score for Warner Elementary School by 10% from Fall i-ready diagnostic to Spring diagnostic based on Overall Placement in 3 level placement. We will provide targeted support and resources to all students, with a focus on addressing achievement gaps and ensuring equity in access to these resources.

### To support students to achieve this goal, we will:

- 1. Data Driven Professional Learning Communities (PLCs).
- 2. Utilize Walk through forms.
- 3. English Language Development (ELD) Site Facilitator participation.
- 4. Grace Warner staff will participate in PLC with Learning Facilitators (LF), and administration improve Tier 1 instruction school wide. School-wide participation in i-Ready data discussions PLC, utilize Academic Intervention staff to facilitate small groups freeing up teachers to work with small groups.

# Student, Staff, and Family Partnerships Goal

Based on Student/Parent Climate survey data, we will increase connectedness by creating a more inclusive school environment as measured by climate survey data compared to previous years. Increase number of parent responses by 50%.

### To support students and families to achieve this goal, we will:

- 1. Weekly Parent and staff newsletter.
- 2. Class Dojo use for quick information to parents.
- 3. Teacher weekly emails to families/Guardians.
- 4. Personal phone calls in place of digital forms.
- 5. Use Family and Community Engagement in Education (FACE) to implement a Cup of Coffee meeting with the administration to answer questions in person.

## **Resources for Parents and Families**

# Quick Tips for Parents and Families

**Get involved!** Contact Shannon Brenner for information about volunteering with our school.

**Stay connected!** Let the front office know if your phone number, email, or home address has changed.

**Know your child's teachers!** We are here to support your child's learning journey.

## **Resource Links**

#### **Infinite Campus Parent Portal**

See your child's grades, assignments, attendance information and important updates.

www.washoeschools.net/ICparent

#### **Family Resource Centers**

Basic needs assistance, resource referrals, and help with accessing services like SNAP.

www.washoeschools.net/FRC

#### **Care Solace**

Free and confidential help to access mental health care providers in your community.

www.washoeschools.net/Care

# Warner Elementary





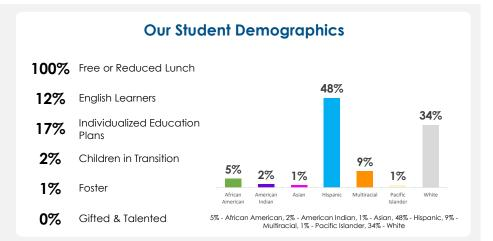
#### **OUR WCSD PROMISE**

We will know every student by NAME, STRENGTH AND NEED so they graduate prepared for the future they choose and we will deliver on this promise in partnership with our FAMILIES and COMMUNITY.



**Total Enrollment** 

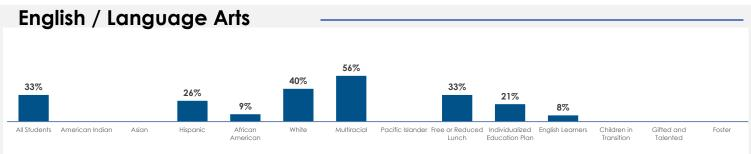
397



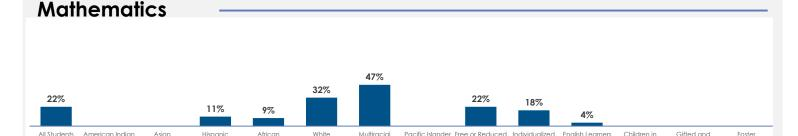


# Smarter Balanced Assessment Percent Achieving 'At or Above' Standard





English / Language Arts: Percentage achieving "At or Above" standard (2022-2023): 33% - All Students, \* - American Indian, \* - Asian, 26% - Hispanic, 9% - African American, 40% - White, 56% - Multiracial, \* - Pacific Islander, 33% - Free or Reduced Lunch, 21% - Individualized Education Plan, 8% - English Learners, \* - Children in Transition, \* - Gifted and Talented, \* - Foster



Mathematics: Percentage achieving "At or Above" standard (2022-2023): 22% - All Students, \* - American Indian, \* - Asian, 11% - Hispanic, 9% - African American, 32% - White, 47% - Multiracial, \* - Pacific Islander, 22% - Free or Reduced Lunch, 18% - Individualized Education Plan, 4% - English Learners, \* - Children in Transition, \* - Gifted and Talented, \* - Foster



5%

Percentage of students achieving 'At or Above' Standard



37%

Percentage of students missing 10% or more of school days

Scan to see more data!



<sup>\*</sup> Data are intentionally left blank when the student population that makes up the data point are less than 10 (N < 10).